

DISCOVER A ±620,570 SF CAMPUS FULL OF OPPORTUNITIES TO MAKE YOUR OWN.

Summit East Corporate Campus located in Summit, New Jersey, is comprised of 620,570 RSF. The site currently operates as a headquarters campus for Celgene Corporation, which is a subsidiary of Bristol Myers Squibb. Consisting of 11 buildings, the campus is mostly interconnected, including two enclosed pedestrian bridges. Situated on 46.5 picturesque acres, the campus was designed for office and research functions.

Since 2016, the campus underwent an extensive \$98 million renovation, including new mechanical systems, high end finishes throughout, and features an attractive courtyard and state-of-the-art amenity and conference building (Building J). In addition, Building L was constructed in 2015 at a cost of \$123 million, housing a 191,448 RSF, two story office building above a structured parking garage.

A PRESTIGIOUS, CLASS-A CAMPUS WITH BOUNDLESS POTENTIAL.



IT ALL ADDS UP

ACRE CAMPUS SEE 1 M CAPITAL IMPROVEMENTS COMPLETED

CONFERENCE & SQUARE FOOT FITNESS CENTER

FOOD SERVICE **OPTIONS**

CAMPUS FEATURES









OFFICE

R&D / LAB

AMENITIES

CONFERENCE

Building L is a LEED Gold Certified two-story, 191,448 SF headquarters opportunity, built above structured parking. 11 office buildings ideal for R&D, healthcare and specialty uses, with 45+ conference and meeting spaces. Existing fitness, food, and outdoor space. Or, reconfigure the entire campus for your needs.

Building J is a LEED Silver Certified state-of-the-art amenity and conference building with fitness and data center.

ROOM TO GROW IN NJ'S PREMIER ZIPCODE

A city of around 22,000 with a small-town feel, Summit is considered one of the most desirable places to live in New Jersey. Summit offers the best in dining, shopping, transit, housing, school systems, and workforce.

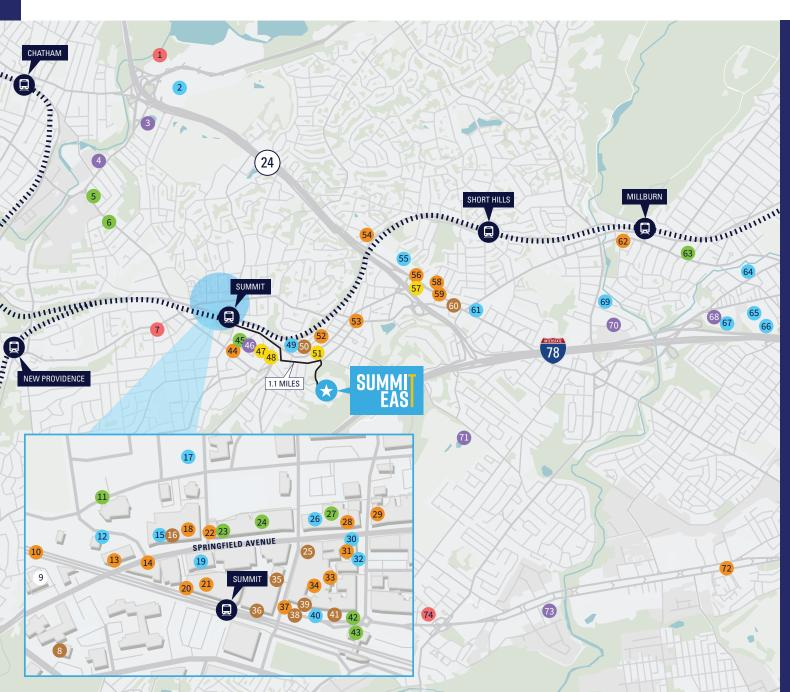








LOCAL AMENITIES





Banks

- 5. ConnectOne Bank 6. Lakeland Bank
- 9. PNC Bank
- 11. Peapack-Gladstone Bank
- 23. Investors Bank
- 24. Bank of America
- 27. M&T Bank
- 42. Chase Bank
- 43. Princeton Bank & Trust Co
- 45. TD Bank



Childcare

- 47. Zadie's Nurturing Den
- 48. Bright Horizons
- 51. The Learning Circle YMCA
- 57. Superkids



Coffee/Convenience

- 8. 7-Eleven
- 16. Ahrre's Coffee Roastery
- 35. Boxwood Coffee 36. Starbucks
- 38. Dunkin'
- 39. Manhattan Bagel
- 41. Summit Diner
- 50. Natale's Summit Bakery
- 60. Dunkin'



Fitness/Golf

- 3. Summit Golf Course
- 4. Equinox Summit 46. CrossFit Veracity
- 68. Planet Fitness
- 70. CrossFit Millburn
- 71. Baltusrol
- 73. 24 Hour Fitness

- 1. Hilton Short Hills
- 7. The Grand Summit Hotel 74. Hilton Garden Inn



Restaurants

- 10. Winberie's Restaurant & Bar
- 13. ZRolls Ice Cream
- 14. Doria's Pizza & Restaurant
- 18. Roots Steakhouse
- 20. Fin Raw Bar and Kitchen
- 21. Fiorino
- 22. Summit House Restaurant + Bar
- 28. The Committed Pig
- 29. La Pastaria
- 31. VillageTrattoria
- 33. Summit Creek Grill
- 34. Serra Restaurant
- 37. Subway
- 44. Latin Bistro
- 52. Banderas Deli & Restaurant 53. Huntley Taverne
- 54. Benihana
- 56. Wendy's 58. Panera Bread
- 59. Chipotle Mexican Grill
- 62. Oscar's Deli & Restaurant
- 72. Chick-Fil-A



Retail

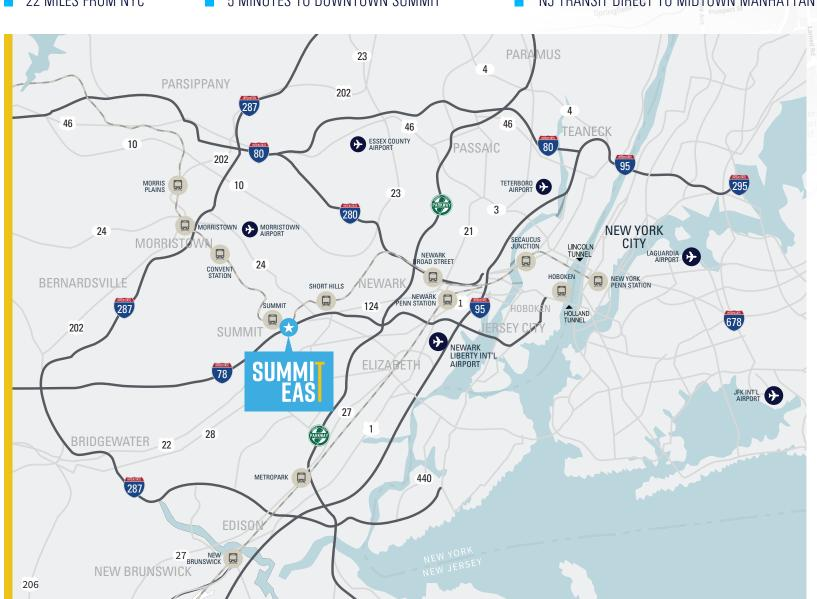
- 2. The Mall at Short Hills 12. Dorl'dor
- 15. Henry's Fine Jewelry 17. CVS
- 19. lululemon
- 26. West Elm
- 30. AT&T Store
- 32. Saimona Wine & Liquor
- 40. FedEx
- 49. Arenas Market 55. Kings Food Markets
- 61. Wine Library
- 63. Trader Joe's
- 64. Staples
- 65. Whole Foods Market
- 66. Target Mobile
- 67. The Home Depot
- 69. ShopRite of Millburn

EXCEPTIONAL ACCESS

22 MILES FROM NYC

5 MINUTES TO DOWNTOWN SUMMIT

NJ TRANSIT DIRECT TO MIDTOWN MANHATTAN



Summit Village Gree

Summit & E

Broad St

Deforest Ave

Linden Pl III St Mountain

Mountain Mountain

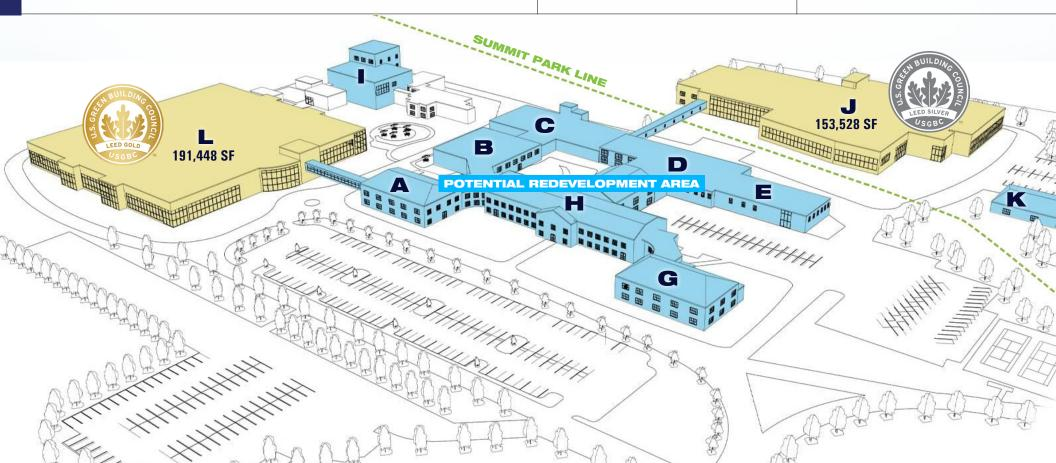
Union County Openspace

SITE PLAN

Consisting of 11 buildings, the campus is mostly interconnected, including two enclosed pedestrian bridges. Summit East is an iconic headquarters campus that includes two of the best Class-A buildings in the state, along with 9 additional buildings which may be configured or reused for virtually any purpose.

- IDEAL FOR OFFICE, R&D, HEALTHCARE & SPECIALTY USES
- 45 + CONFERENCE & MEETING SPACES
- \$221M CAPITAL IMPROVEMENTS

Building	SF	Building	SF
А	21,948	Н	43,143
В	26,505	I	33,093
С	51,625	J	153,582
D	51,441	K	8,689
Е	21,371	L	191,448
G	17,782		



ENDLESS PORTION OF THE PROPERTY OF THE PROPERT

2 NEW CLASS A BUILDINGS + 9 BUILDINGS WITH ENDLESS POTENTIAL



Currently consisting of 11 buildings across a beautifully landscaped 46-acre campus, Summit East offers an iconic headquarters opportunity that can be customized to suit your business needs. Inside its gates, two newly modernized core buildings offer the best Class A office space in the state, while 9 additional buildings may be configured or redeveloped for virtually any purpose.

- BUILDINGS J & L two newly modernized core buildings
- **BUILDINGS A I, & K**may be leased as-is, or redeveloped to suit a range of needs

SITE PLAN A GREAT LAWN



AERIAL VIEW



SITE PLAN B REDEVELOPED



APPROACH VIEW



AERIAL VIEW



BUILDING

191,448 SF HEADQUARTERS OPPORTUNITY

YEAR BUILT 2015

USE OFFICE / CONFERENCE / CAFETERIA

LEED CERTIFICATION GOLD

OFFICE CONFIGURATION • 296 OFFICES / 554 WORKSTATIONS / 76 TOUCHDOWN SPACES

11 PANTRY / BREAK ROOM AREAS

• CONFERENCE CONFIGURATION • CONFERENCE SPACE WITH 56 MEETING ROOMS

(INCLUDING 8 PRIVATE PROJECT PRESENTATION ROOMS WITH 11 SEATS) + 1 TELEPRESENCE ROOM (6 SEATS)

• CONFERENCE ROOM SUPPORT SERVICE DESK

AMENITIES • CAFETERIA WITH 2 LEVEL SEATING AREA

 LARGE CENTER SKYLIGHTED ATRIUM WITH SOFT SEATING COLLABORATIVE AREAS

SECURE ENTRANCE

STORIES 2 STORY OFFICE / 4 STORY PARKING

ELEVATORS 4 PASSENGER - (2) 3,000 LB, (2) 3,500 LB

1 FREIGHT - 5,000 LB

CEILING HEIGHT 9' FINISHED / 16' SLAB TO SLAB

TYPICAL COLUMN SPACE 45'-0"

COLUMN CONFIGURATION 45' x 30' - 45' SQUARE GRID SPACING

GENERATOR 500 KW

ACRES SITED ON 36.28 ACRES ON NORTH PORTION OF CAMPUS



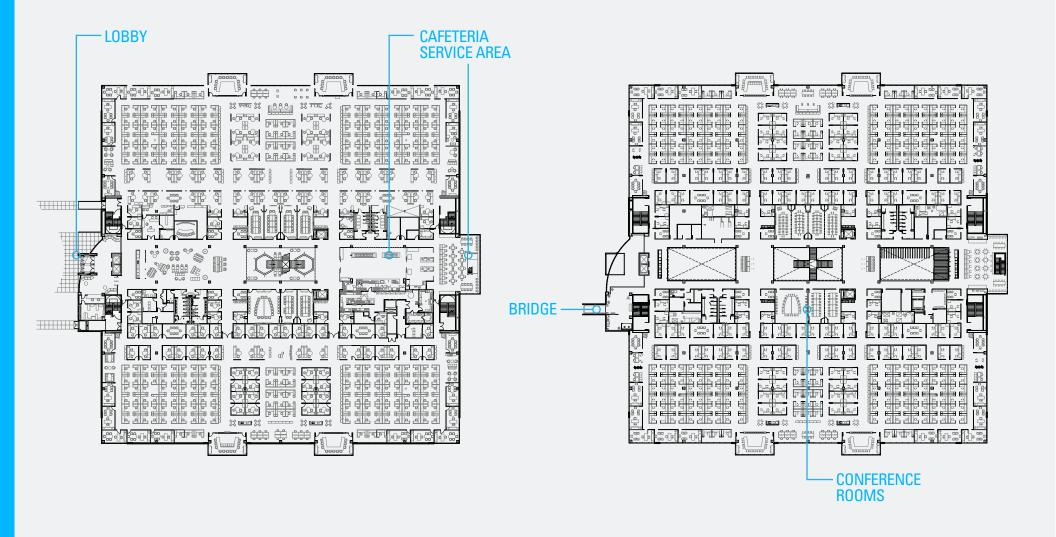




BUILDING __

FIRST FLOOR

SECOND FLOOR







BUILDING

153,528 SF AMENITY/CONFERENCE SPACE

YEAR BUILT ORIGINAL 1971 STEEL & FOUNDATION REMAIN

COMPLETE REDEVELOPMENT IN 2016

USE CONFERENCE / OFFICE / DATA CENTER / FITNESS

LEED CERTIFICATION SILVER

OFFICE CONFIGURATION • 78 OFFICES / 310 WORKSTATIONS

• 10 PANTRY / BREAK ROOM AREAS

CONFERENCE CONFIGURATION • 36 CONFERENCE ROOMS

• QUAD PARTITIONED 5,500 SF BALL ROOM EXPANDABLE TO

OPEN ATRIUM, WITH 400 SEAT CAPACITY

• LARGE DIGITAL SCREENS AND VIDEO CONFERENCE

CAPABILITIES FOR EACH SECTION
 FOOD PREP ROOM FOR CATERING

AMENITIES • 17K SF FITNESS CENTER

2 PRIVATE EXECUTIVE "RED EYE TRAVEL" RELAXATION SUITES

INCLUDING FULL BATH AND LARGE SCREEN TV
 FOUR 20 FOOT HIGH WATERFALL FEATURES

SOFT SEATING COLLABORATIVE AREAS AND QUIET STUDY SPACES

2 SKYLIGHTED ATRIUM COLLABORATIVE AREAS

STORIES 2

ELEVATORS 1 PASSENGER - 2,500 LB

1 FREIGHT - 4,000 LB

CEILING HEIGHT 9'-0" OFFICE CEILING / 18'-0" CONFERENCE CENTER ROOMS / 15' SLAB TO SLAB

TYPICAL COLUMN SPACE 15' x 15' SQUARE

COLUMN CONFIGURATION 15' x 15' SQUARE GRID SPACING

GENERATOR 1250 KW

ACRES SITED ON 10.16 ACRES ON SOUTH PORTION OF CAMPUS



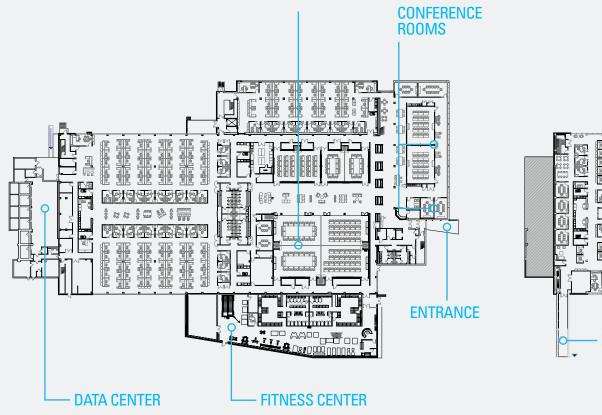


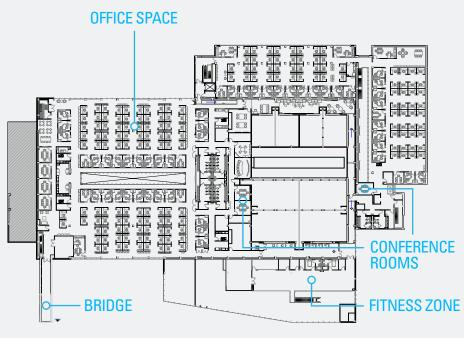





FIRST FLOOR

SECOND FLOOR







AMENITIES



CENTRAL COURTYARD WITH OUTDOOR SEATING, BBQ GRILL WITH SERVERY



10 MINUTE WALK DOWNTOWN
VIA "THE PARK LINE"
WALKING PATH



4 FOOD SERVICE OPTIONS, WITH 2 FULL-SERVICE CAFETERIAS




STATE-OF-THE-ART FITNESS CENTER



DIRECT TRAIN ACCESS TO MIDTOWN MANHATTAN



45+ CONFERENCEAND MEETING SPACES









SUMMIT PARK LINE

1.2 MILE WALKING PATH INTO DOWNTOWN SUMMIT

ACCESSIBLE FOR PEDESTRIANS & BICYCLISTS

CONNECTING OUR COMMUNITY TO DOWNTOWN

ELECTRIC BIKES
AVAILABLE ON CAMPUS









Jim Medenbach

+19738294710 jim.medenbach@am.jll.com **Blake Goodman**

+19738294739 blake.goodman@am.jll.com **Tim Greiner**

+1 973 829 4734 tim.greiner@am.jll.com